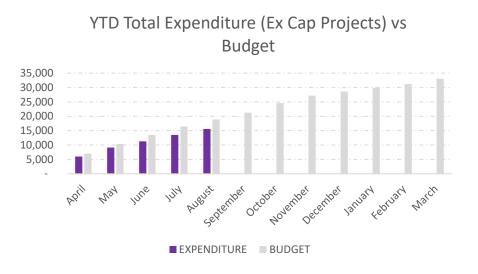
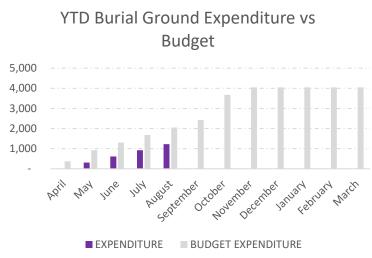
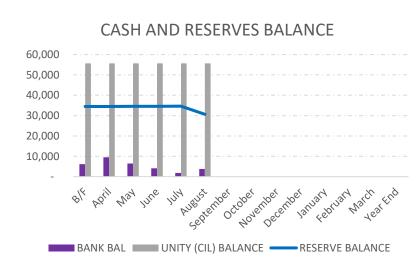
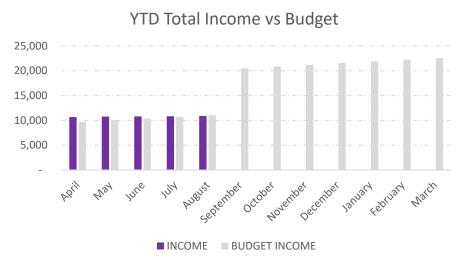
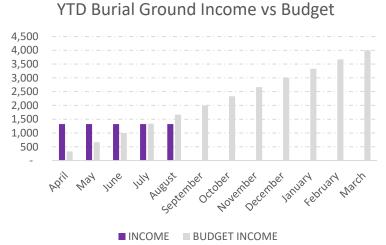
Betchworth Parish Council Monthly Accounts @ 26th August 2023











Commentary:

- Low BG expenditures as budgeted for relevelling in May, this is in progress
- CIL and Precept due in September

£94k Capital Spend is not included on graph but is included in supporting numbers

Supporting Numbers

| 2023/24 | GENERAL | | | | | | | | BURIAL GROUND | | | | |
|-----------|---------|-------------|------------|-----------------------|------------------|-------------|--------------------|------------------------|---------------|-------------|-----------------------|------------------|-------|
| | INCOME | EXPENDITURE | NET | BUDGET EXPENDITURE | BUDGET INCOME | BANK BAL | RESERVE BALANCE | UNITY (CIL) BALANCE | INCOME | EXPENDITURE | BUDGET EXPENDITURE | BUDGET INCOME | NET |
| B/F | - | - | - | - | | 6,159 | 34,470 | 55,638 | - | - | - | | - |
| April | 10,691 | 6,011 | 4,680 | 7,028 | 9,706 | 9,528 | 34,508 | 55,638 | 1,325 | - | 375 | 333 | 1,325 |
| May | 10,768 | 9,129 | 1,639 | 10,335 | 10,044 | 6,451 | 34,544 | 55,638 | 1,325 | 306 | 925 | 667 | 1,019 |
| June | 10,810 | 11,258 | 448 | 13,501 | 10,381 | 4,119 | 34,586 | 55,638 | 1,325 | 612 | 1,300 | 1,000 | 713 |
| July | 10,853 | 13,535 | - 2,682 | 16,485 | 10,719 | 1,842 | 34,630 | 55,638 | 1,325 | 1,224 | 1,675 | 1,333 | 101 |
| August | 10,902 | 15,599 | - 4,697 | 18,913 | 11,056 | 3,778 | 30,678 | 55,638 | 1,325 | 1,224 | 2,050 | 1,667 | 101 |
| September | | | - | 21,273 | 20,522 | | | | | | 2,425 | 2,000 | |
| October | | | - | 24,592 | 20,860 | | | | | | 3,675 | 2,333 | |
| November | | | - | 27,166 | 21,197 | | | | | | 4,050 | 2,667 | |
| December | | | - | 28,596 | 21,535 | | | | | | 4,050 | 3,000 | |
| January | | | - | 29,911 | 21,872 | | | | | | 4,050 | 3,333 | |
| February | | | _ | 31,226 | 22,210 | | | | | | 4,050 | 3,667 | |
| March | | | - | 33,042 | 22,547 | | | | | | 4,050 | 4,000 | |
| Year End | | | _ | 33,042 | 22,547 | | | | | | 4,050 | 4,000 | |

Supporting Numbers

| 2023/24 | Capital Spend | | | | | | |
|-----------|---------------|--------|------------|--|--|--|--|
| | EXPENDITURE | BUDGET | DIFFERENCE | | | | |
| B/F | - | - | | | | | |
| April | 1,273 | 11,228 | 9,954 | | | | |
| May | 1,273 | 14,535 | 13,262 | | | | |
| June | 1,475 | 21,601 | 20,125 | | | | |
| July | 1,475 | 27,085 | 25,610 | | | | |
| August | 1,475 | 32,013 | 30,537 | | | | |
| September | | 48,573 | | | | | |
| October | | 53,392 | | | | | |
| November | | 57,633 | | | | | |
| December | | 68,729 | | | | | |
| January | | 83,981 | | | | | |
| February | | 85,546 | | | | | |
| March | | 94,028 | | | | | |
| Year End | | 94,028 | | | | | |

Capital Spend includes CIL Funding. Each item will be documented when spent.

£1273 spent on cabinets at Betchworth Station £202 spent on Kings Coronation